

Page 1 of 7

Session Overview

- Personalizing reading practice
- Book information used in AR
- Using ZPD as a reading range
- Student quiz taking
- Reviewing the TOPS report

Date:	
Time:	
Location:	

Session Outcome

Participants will use the attributes of Accelerated Reader books and the ZPD to personalize reading practice.

Part 1: Prepare

Bef	ore this session
	Print the STAR Student Information Report for usernames and passwords
	Give the STAR Reading Test or determine GE another way
	Print STAR Summary Report (if you have STAR Reading)
	Demonstrate an Accelerated Reader Quiz for students

What to bring

- These handouts
- ■Pen, pencil, highlighter
- Getting Results with Accelerated Reader guide
- ■STAR Summary Report (or GE scores of students)

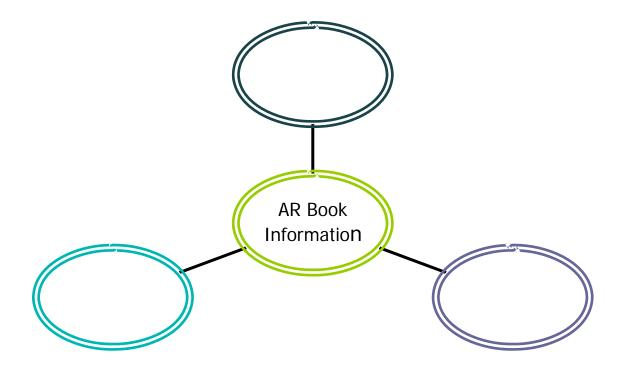




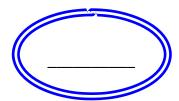
Page 2 of 7

Part 2: Participate

Activity 1: AR Book Information




What else do we need to consider?






Page 3 of 7

Activity 2: Are these books of equal difficulty?



A rhyming story about a busy day in the life of a young dinosaur.

Book Level: 2.0 Interest Level: LG Points: 0.5 167 words




Briefly describes the physical characteristics, survival, and feeding habits of this dinosaur.

Book Level: 2.0 Interest Level: LG Points: 0.5 190 words


Are these books of equal difficulty?

Why or why not?



Briefly describes the physical characteristics, survival, and feeding habits of this dinosaur.

Book Level: 2.0 Interest Level: LG Points: 0.5 190 words



Describes the architecture, construction, and interior of a skyscraper.

Book Level: 2.0 Interest Level: LG Points: 0.5 163 words

Are these books of equal difficulty?

Why or why not?



Page 4 of 7

Activity 3: Identifying Book Level, Interest Level, and Points

Book Title:	
My Guess	Actual
Book Level:	Book Level:
Interest Level:	Interest Level:
Points:	Points:

Key ideas to take away:

Activity 4: What is the ZPD?

Use this space for note taking related to ZPD.



Page 5 of 7



Printed Friday, February 13, 2009 12:35:15PM

Reporting Period: 9/4/2008 - 9/14/2008

(2008 - 2009)

Summary Report

Report Options

Reporting Parameter Group: All Demographics [Default] Group By: Class Sort By: Last Name

Class: Mr. Patton's class

	Taylor, Cheyenne Mr. Patton's class Patton, Mark	Smith, Patrick Mr. Patton's class Patton, Mark	Samuel, Joshua* Mr. Patton's class Patton, Mark	Rettig, Will Mr. Patton's class Patton, Mark	Quach, Caleb* Mr. Patton's class Patton, Mark	Lonatro, Andrew Mr. Patton's class Patton, Mark	Hunt, Timothy Mr. Patton's class Patton, Mark	Hay, Kyle ** Mr. Patton's class Patton, Mark	Gregoire, Frederick Mr. Patton's class Patton, Mark	Crunk, Joey Mr. Patton's class Patton, Mark	Student Class Teacher
	9/4/2008	9/8/2008	9/4/2008	9/4/2008	9/4/2008	9/4/2008	8/4/2008	8/4/2008	8/4/2008	9/4/2008	Test Date
	w	7	4	2	o	O		9	00	10	Rank
4.02	4.02	4.03	4.02	4.02	4.02	4.02	4.02	4.02	4.02	4.02	GP
553	734	499	584	778	529	582	976	297	468	90	SS
5.2	6.6	4.6	5.5	6.9	4.9	5	9.1	2.5	4.2	1.3	GE
70	94	61	81	96	70	80	99	16	53	2	PR
60.9	82.7	55.9	68.5	86.9	61.0	67.7	99.0	29.1	51.6	6.7	NCE
4.4	6.1	4.1	4.8	6.2	4.4	4.8	8.6	2.5	3.9	PP	IRL
124	162	115	134	178	122	134	190	88	108	27	Est. ORF
3.5-5.5	4.2-6.6	3.2-5.1	3.7-5.7	4.3-6.9	3.4-5.3	3.7-5.7	4.6-9.1	2.3-3.3	3.1-4.7	1.3-2.3	ZPD

PR Distribution Summary

Percentile	Students	Percent
Below 25th	2	20.0
25th to 49th	0	0.0
50th to 74th	w	30.0
75th & Above	G	50.0
Number Of Students: 10	s: 10	

GE Distribution Summary

	The state of the s	
GE	Students	Percent
0.0 - 0.9	0	0.0
1.0 - 1.9	_	10.0
0-29	_	10.0
3.0 - 3.9	0	0.0
1.0 - 4.9	ω	30.0
5.0 - 5.9	2	20.0
5.0 - 6.9	2	20.0
7.0 - 7.9	0	0.0
8.0 - 8.9	0	0.0
9.0 - 9.9	_	10.0
0	0	0.0
11.0 - 11.9	0	0.0
12.0 - 12.9+	0	0.0

IRL Distribution Summary

P P P P P P P P P P P P P P P P P P P	Students	00-18
.0 - 1.9	- O	
3.0 - 3.9	_	
1		-
5.0 - 5.9		0
1		2
1		0
8.0 - 8.9		
9.0 - 9.9		0
10.0 - 10.9		0
11.0 - 11.9		0
12.0 - 12.9		0
PHS	-	_



Page 6 of 7

Activity 5: ZPD Information 4-1-1

1 Action you will take

1 Question that remains

Activity 6: Looking at a TOPS Report



Reading Practice TOPS Report for Matthew Bosley

Printed November 5, 2007 1:02 PM

School: Oakwood Elementary School Grade: 4
Class: Grade 4 (Adams) Teacher: Mrs. M. Adams

What I Read	How I Did
Allosaurus (Dinosaurs) by Michael P. Goecke ATOS BL ^a : 2.7	Correct: 5 of 5 Percent Correct: 100% Terrific, Matthew!
Quiz Number: 55459 F/NF: Nonfiction Quiz Date:11/5/2007 1:01 PM Word Count: 600 Interest Level: Lower Grades (LG) TWI: Read Independently	Points Earned: 0.5 of 0.5

My Progress in Marking Period 2



Page 7 of 7

Part 3: Implement

Now you're ready to
☐ Determine the ZPD for each student and record on a note card☐ Have students find and read books within their ZPD
Have students find and read books within their 21 B Have students take Reading Practice Quizzes
☐ Label AR books (ongoing)
Session References
Session References

Getting Results guide

Common software tasks for Accelerated Reader page 68 Labeling Accelerated Reader books page 14

AR Bookfinder website: www.arbookfind.com

Search for AR books and determine book level, interest level, and points

Accelerated Reader Software

Labeling Accelerated Reader books

Resources > Resources to Get Started > Labeling Books for AR